

## Saipem stake disposal and Q3 results

A major milestone in eni's transformation

29 October 2015

www.eni.com

#### **Eni strategy -** progressing on three main pillars

## Growth **2015** production +9% > 1.2 bln boe of new resources discovered Capex -17% and Opex per boe -12% Restructuring G&P ebit close to breakeven **R&M** and Versalis both ebit positive **Downstream segment FCF positive Transformation** Sale of 12.5% stake and deconsolidation of Saipem

2015: organic coverage of capex @ 55 \$/bbl\*



### Saipem stake disposal



#### Saipem stake disposal

12.5% sale to FSI and deconsolidation

Pro-quota participation in capital increase of € 3.5 bln

Full net debt reimbursement at completion

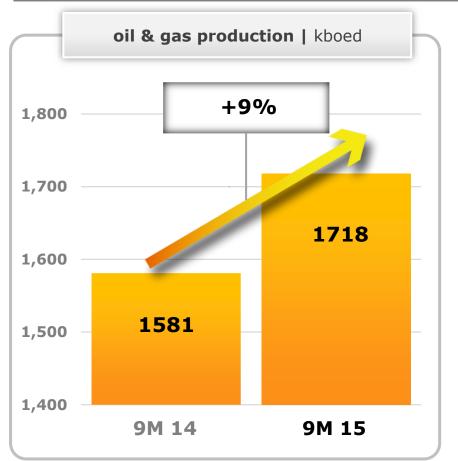
**Total net debt reduction to eni € 5.1 bln** 

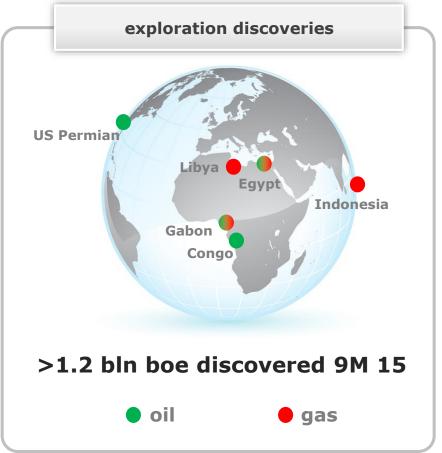


# **3Q results** and YTD performance



#### **E&P** - production growth is supported by world class exploration

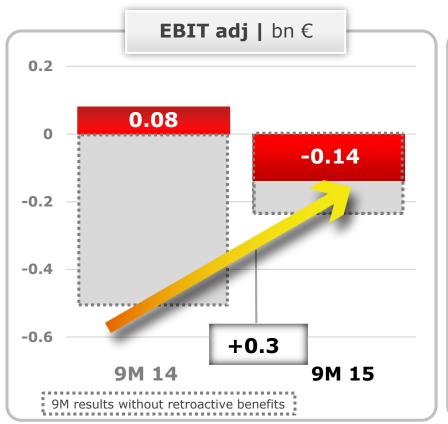




**Higher production** and discovered volumes



#### **G&P** - strong cash generation

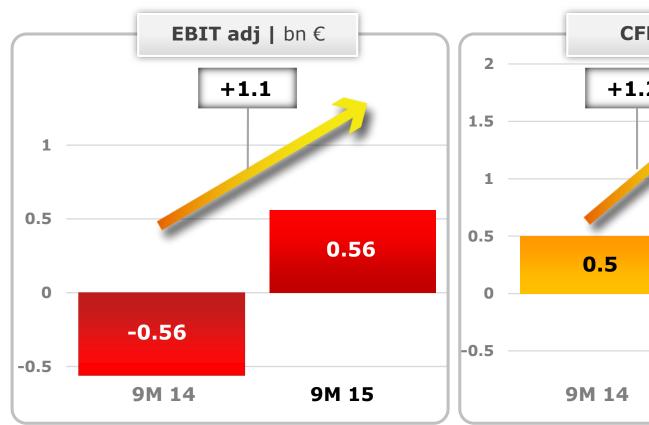


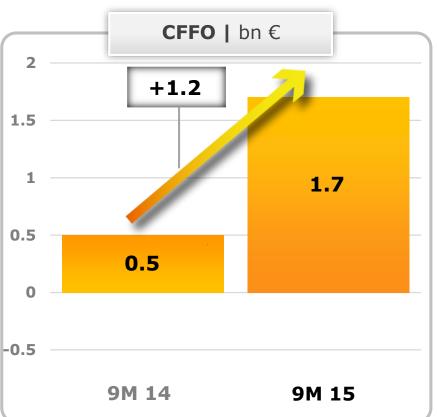


2015 EBIT adj close to breakeven notwithstanding arbitration postponements



#### **R&M and Chemicals -** gaining momentum

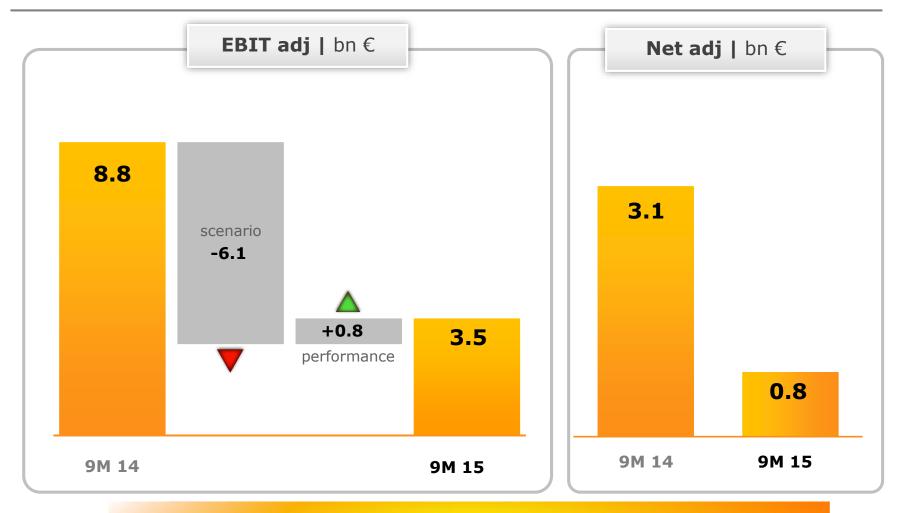




EBIT adj positive and organic cash neutrality brought forward to 2015



#### **Ebit and Net –** economic performance



**EBIT adj: plan execution delivered € 800 mln** 



Excluding Saipem.
Constant scenario:

### **Cash generation -** organic capex coverage

